2010-2011 GMT Reports for District (or Undistricted) District 38 L

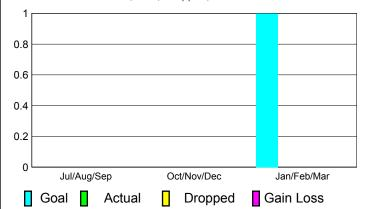


Clubs


	2010-2011				2009-2010
Month	New Club <u>Goal</u>	Actual New <u>Clubs</u>	Actual Dropped <u>Clubs</u>	Gain/ Loss of <u>Clubs</u>	Gain/ Loss of <u>Clubs</u>
Jul/Aug/Sep	0	0	0	0	0
Oct/Nov/Dec	0	0	0	0	0
Jan/Feb/Mar	1	0	0	0	0
Totals	1	0	0	0	0

Club Results


Club Results 2010-2011 Goal, New, Dropped, Gain/Loss



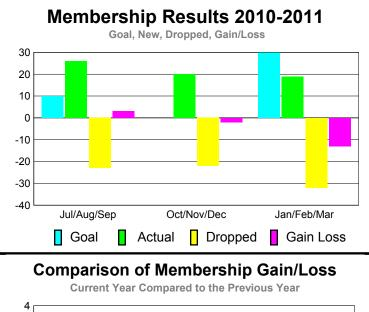
Comparison of Club Gain/Loss

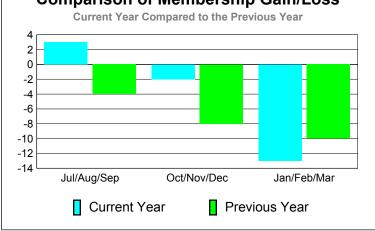


YTD Status Quo Clubs 2010-2011



MEMBERSHIP **Membership** Results <u>Membership</u> 2010-2011 2009-2010 Actual Gain/ Net **Actual** Gain/ Memb New Dropped Loss of Loss of Month **Memb** Goal Memb Memb Memb Jul/Aug/Sep 10 3 -4 26 -23 Oct/Nov/Dec -2 -8 0 20 -22 Jan/Feb/Mar 30 19 -32 -13 -10 Totals 65 -77 -12 -22





Gender Comparison 2010-2011

